

Overview of enquiries to the au pair-counseling in 2020

This report contains statistics about the au pair-counseling in The Au Pair Network. The report is based on registrations made by the au pair-counselors between January 1st, 2020 and December 31st, 2020.

Main conclusions are:

- 962 enquiries were made to the au pair-counseling in 2020. This equals an average of 2.6 enquiries per day.
- The most frequent topic of enquiry is general questions about contracts, visas and passports. This is followed by enquiries about "Working hours, days off and holidays" as well as enquiries about work tasks.
- The counselors answered a number of enquiries regarding covid-19. Since this was not categorized as a separate topic, we do not know the exact number.
- The Au Pair Network received a few enquiries (less than five) about sexual harassment/rape in 2020.
- 81 percent of enquiries were made by au pairs. 9 percent of enquiries were made by relatives or friends and 4 percent were made by host families. 2 percent of enquiries were made by former au pairs.
- 77 percent of the au pair enquiries were made by au pairs from the Philippines.
- Most enquiries were made via Facebook or by phone. Most au pairs prefer to use Facebook, while most relatives/friends prefer to use the phone and host families prefer to use e-mail. There has been a decrease in the share of enquiries via text-messages from 2019 to 2020 and an increase in the share of enquiries on Facebook.

CONTACT Report written by:

FOA Fag og Politik

Au Pair Network

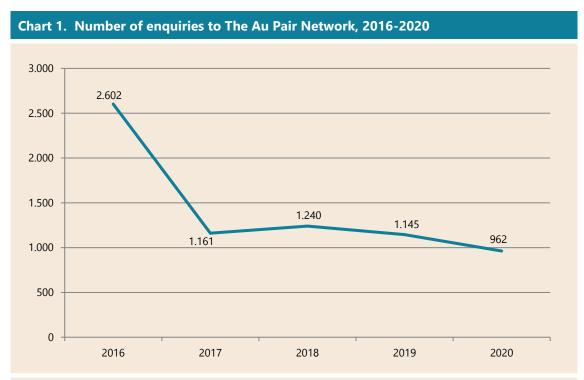
Alexander Teilmann Larsen Tlf. 46 97 27 07 Nina Banerjee Tlf. 46 97 25 58

Katrine Bonde Nielsen Tlf. 46 97 23 85

Mikkel Phillips



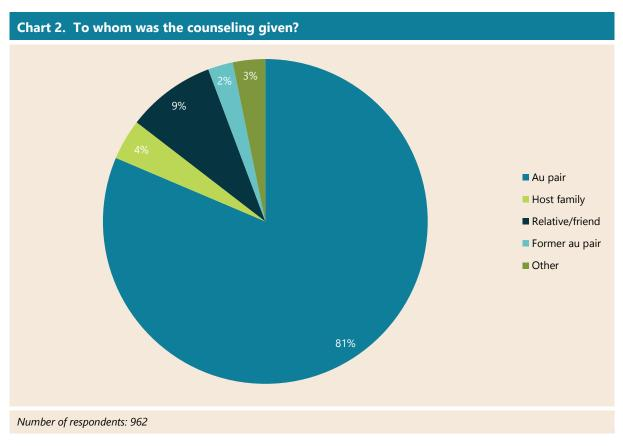
962 enquiries were made to the Au Pair Network in 2020



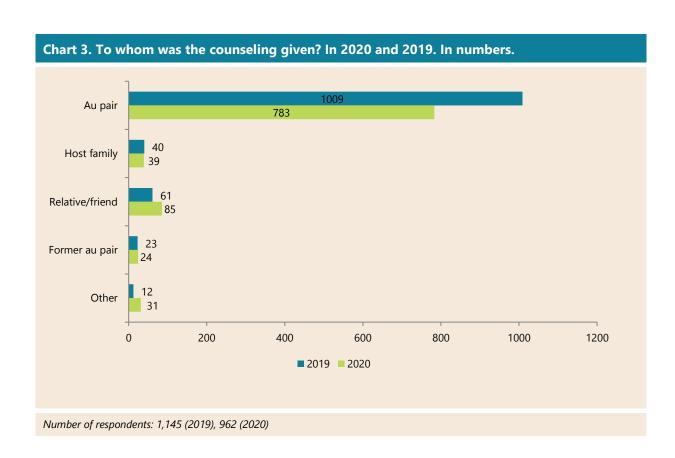
From 2016 to 2017, public funding to The Au Pair Network decreased, resulting in a reduction of opening hours, meetings, and events. The decrease in the number of enquiries between 2016 and 2017 might be fully or partially explained by this.

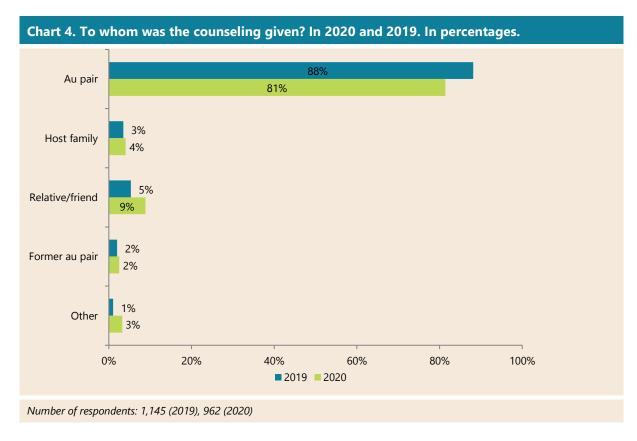


81 percent of enquiries are made by au pairs, and 9 percent are made by relatives or friends



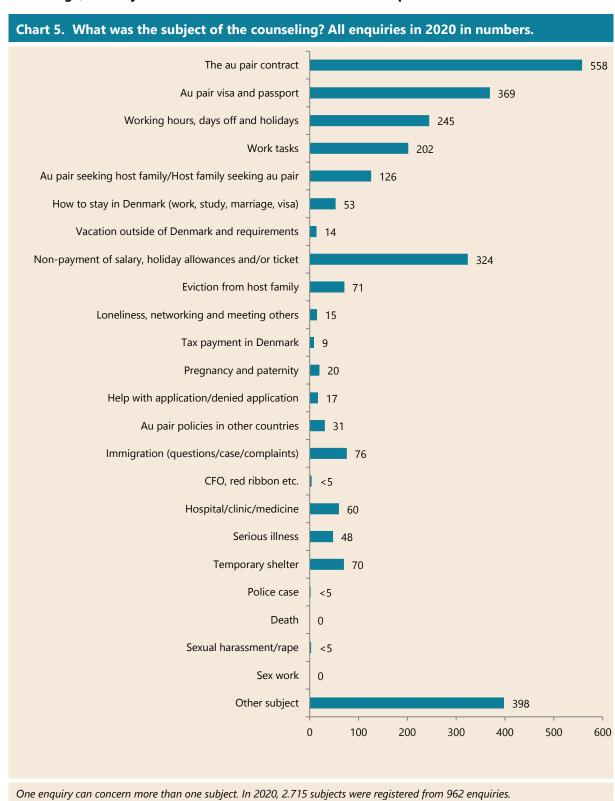




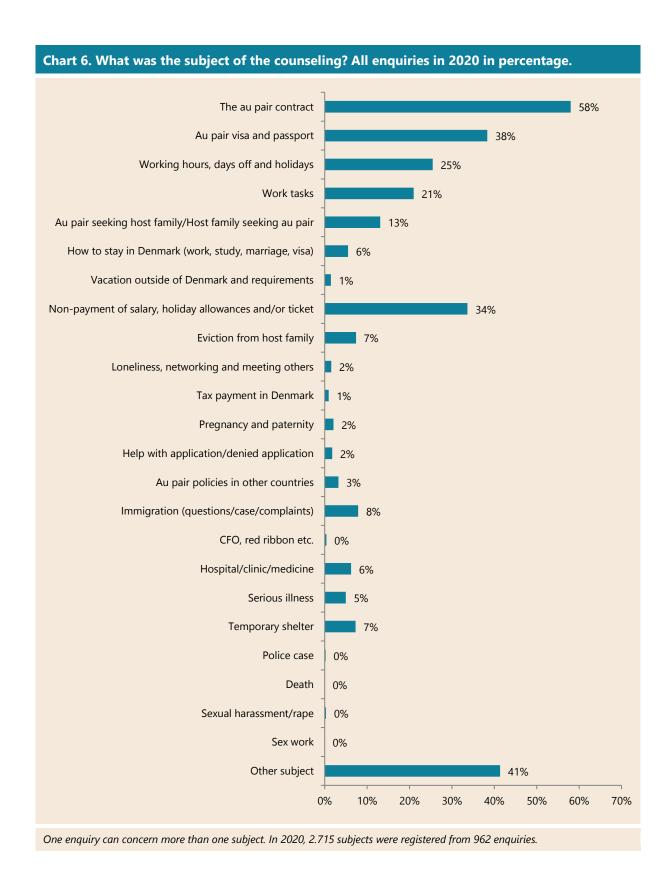




On average, 2.8 subjects were discussed in the total of 962 enquiries









398 enquiries concerned other topics than those listed in the questionnaire. Among these enquiries, the following topics were the most common ones.

- Case follow-up (24 %)
- Mental health (13 %)
- Questions regarding COVID-19¹ (10 %)
- Problem with host family (7 %)
- Food Allowance (4 %)

Legal advice

In total, 194 (20 %) of the 962 enquiries to the au pair-counseling were forwarded to lawyers/legal counselors in FOA. This is an increase of 70 % compared to 2019.

Among the forwarded enquiries in 2020, the following subjects were most frequent²:

- Non-payment of salary, holiday allowances and/or ticket (66 %)
- Other subjects (64 %)
- The au pair contract (48 %)
- Working hours, days off and holidays (19 %)
- Au pair visa and passport (19 %)
- Work tasks (16 %)

Enquiries by host families

In total, 39 (4 %) of the 962 enquiries to the au pair-counseling were made on behalf of the host families.

The most common topics among host families were:¹

- The au pair contract (61 %)
- Other subject (40 %)
- Au pair visa and passport (38 %)
- Non-payment of salary, holiday allowances and/or ticket (36 %)

¹ Please note, that COVID-19 was not systematically registered as it was not categorized as a separate topic and thus the counselors asses that the actual number of enquiries regarding COVID-19 was higher than reported.

² One enquiry can concern more than one subject.



Most enquiries came from au pairs from the Philippines

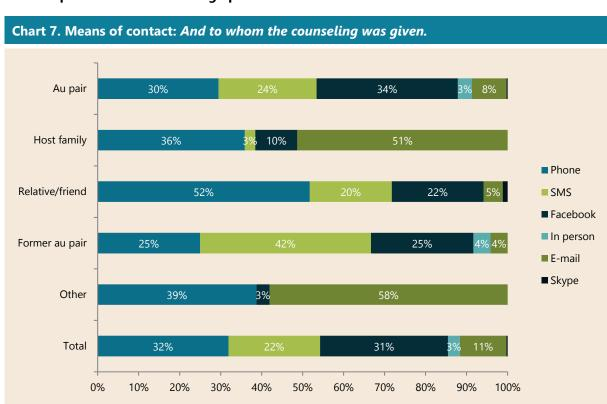
Table 1. Enquiries from au pairs by nationality.

Country	Frequency	Percent
Philippines	605	77%
Denmark	2	0%
Kenya	18	2%
Nepal	2	0%
Thailand	5	1%
Vietnam	10	1%
Mexico	13	2%
Brazil	25	3%
Ukraine	1	0%
Spain	5	1%
Columbia	3	0%
USA	0	0%
China	0	0%
Uganda	3	0%
Indonesia	42	5%
Kirgisistan	1	0%
Cameroon	1	0%
Congo	1	0%
Venenzuela	2	0%
Turkey	7	1%
UK	2	0%
Bolivia	5	1%
Madagascar	2	0%
Indonesia	1	0%
Morocco	4	1%
South Africa	3	0%
Togo	1	0%
Chile	1	0%
Portugal	1	0%
Sri Lanka	1	0%
Dubai	1	0%
Bosnia Herzegovina	1	0%
Italy	2	0%
Norway	1	0%
Croatia	1	0%
EU-no specification	1	0%
Unknown	9	1%
Total	783	100%

Number of respondents: 783 (all enquiries made by au pairs)



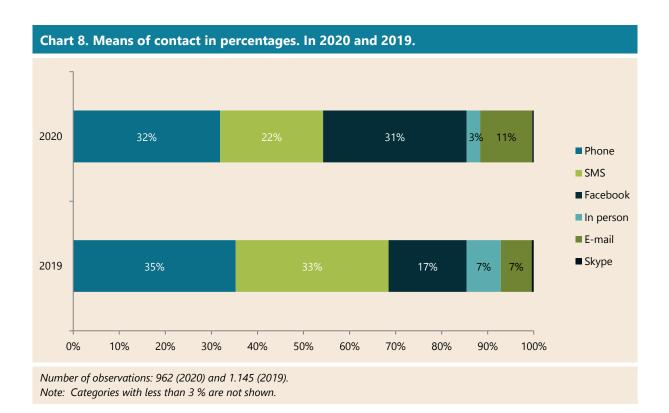
Most enquiries were made through phone or Facebook

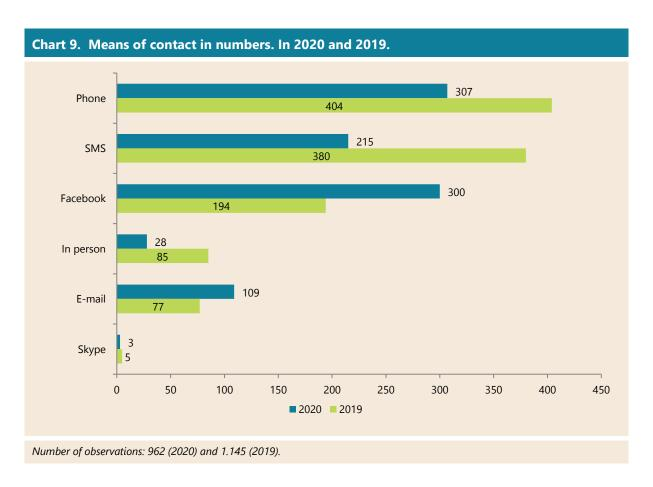


Number of observations: 962

Note: Categories with less than 3 % are not shown.









Methodology

This report is based on registrations made by the au pair counselors concerning enquiries between January 1st, 2020 and December 31st, 2020. Throughout this 12-month period, the counselors have registered all enquiries in notebooks and continuously transferred their notes to an electronic database.

This report includes data from all 962 enquiries that were made during the mentioned period. Consequently, since the report is not based on a sample, there is no statistical uncertainty.

Questions regarding the statistics in this report should be directed to Alexander Teilmann Larsen. Questions regarding the au pair counseling should be directed to senior consultant Nina Banerjee.